


Jaymie Jarvis Makeup Artist





WELCOME + ABOUT US

WEDDING PRICING GUIDE

TRIAL INFO + PREP

WEDDING DAY INFO + PREP

FAQ'S + TESTIMONIALS

CONTACT INFO







Hello!

Welcome to your wedding makeup guide! We all know weddings can be overwhelming at the best of times, so hopefully this guide will help you with some of your questions about the makeup side of things for your big day!

Putting your trust in someone to be part of one of the biggest days of your life is huge and you want to make sure that fit feels right for you. The goal is to find someone who suits your vibe and energy, this is super important. Ultimately we will work together to ensure you look and feel your absolute best on your day.

This guide will layout all things pricing, information on your bridal trial and what you can do to prep for your trial, as well as information for your wedding day and preparations for that too.

Jaymie and her team are here to help, so if you have any questions that aren't answered in this guide, feel free to reach out.

Can't wait to hopefully be part of your day!

Janpie yr





In the case of Jaymie not being available, the Jaymie Jarvis Makeup Team are

here to help!

Amazing artists in their own right, these lovely ladies will have you covered. These artists have been carefully hand-picked by Jaymie based on their technical skill, passion, high quality service and love for what they do. You can rest-assured knowing you're getting the same care and service across the entire team, no matter who you end up having on your day.





Bella is a qualified hair dresser and makeup artist. She's been in the industry for 5 years and hopes to make that number much

Day in day out she has a drive to make everyone feel as beautiful and confident as possible. Applying her work at Salt Hair Boutique full time and makeup every second in between.

Growing up with a love for art and fashion while sporting tattoos up both arms it's no surprise where she's ended up

You can see more of Bella's work on her Instagram.





Char, short for Charlotte, has been living and breathing makeup as early as she can remember.

Bridal and special occasion makeup application is Char's speciality, however you'll also catch her working on some editorial and commercial shoots from time to time.



A life long love - Char's career as a makeup artist fills her cup and nothing brings her more joy than seeing the look on her client's faces after their makeup application.

You can see more of Char's work on her website.















A few things you can bring with you to



your makeup trial to help me with ideas:

- Inspiration photos of the look (or looks) you like from Pinterest, Instagram etc.
- Photos of your dress, bridesmaids dresses, florals or colour schemes of your wedding to give me an idea of the colours and what might look best with these.
- Information on your skin type and any issues you might have including any sensitivities.
- Any products you love or prefer to use on your day including lipstick.

Tips

- Try and line your makeup trial up with an event; hens party, bridal shower or even dress fitting, so you can get the best use out of the makeup, rather than just going home and taking it off straight away.
- Try and leave your makeup on for as long as possible after your trial, so that you can see how well it lasts and how it



wears. This feedback is crucial for me, so I can make any changes for your day if required.

- Wear white or a light colour to your trial, so you can see how it looks against a colour that is similar to your wedding dress.
- Bring a friend or family member you trust to give you honest feedback and a second opinion!



Information & Preparation

The goal is for you to ultimately relax and enjoy on the wedding day! I will bring everything I need for you on the day. However, a couple of things you can do to help...

- Get plenty of rest the night before (or try your best to!)
- Drink lots of water for skin hydration.
- Have a clear face (no makeup), however do your usual skin prep (cleanse, tone, moisturise etc).
- If possible, clear a space near a window for natural light and out of the way of foot traffic for a makeup station. We may come in and move a few things around to suit. I will also bring a makeup chair with me.
- Get your bridal lipstick ready and any other products you want me to use.
- It's also helpful to have a rough idea of the order in which each person is going to get their makeup done, baring in mind I would prefer to do the bride's makeup roughly second to last if possible.
- I can also help put together a timeline for you if you prefer.







Frequently Asked Questions:

Should I be doing any specific skin prep before my wedding?

This is completely over to you, however if you have any specific issues with your skin (e.g.: extreme dryness, texture, oiliness, acne, scarring etc) I would suggest getting onto it sooner rather than later. The worst thing you can do is start treating your skin with something new close to your wedding day. You will need to give your skin time to adjust to the treatment and the changes. I'm no skin specialist, but lots of water, eating good food and keeping your face out of the sun to avoid sun exposure and sun burn before your wedding day will help!

How long before my wedding should I do my makeup trial?

I would suggest doing your makeup trial closer to your wedding, ideally a month to two before. This usually works best as we can get a more accurate representation of how your skin is looking; tone, texture etc. As humans we all like to change our mind every now and then, so doing your trial closer to the wedding will also ensure you don't change your mind on your makeup look too many times before the day as well!

How long will you need on the day for makeup?

It depends how many people are in your bridal party of course, however I like to allow an hour per person. Often I don't spend a full hour on each person, however I definitely will on the bride. Mothers of the bride or groom often take a little less time (30-40 mins) as they often want minimal makeup. Flower-girls can take anywhere from 10-30 mins depending on age and how much makeup they need. We can discuss this on consultation.

What time should I have my makeup done by on the day?

This purely depends on your schedule and timeline for the day and also how far away from the wedding venue you are getting ready. I usually suggest all makeup being done about an hour prior to departure time. This gives you an hour to get dressed, do final touches, spray perfume, go pee and fluff about! Your photographer may also want to do some pre-photos of you and your bridal party, so you may want to factor this in as well. It always best to discuss this with your vendors.

Should I get my hair or makeup done first on the day?

I can work with either, however my personal preference is having your makeup done first and hair second. This is mainly so I don't touch any of the hairstylists work, as I will need your hair off your face for makeup.

Should I get semi permanent lash extensions for my wedding?


Absolutely your choice! Lash extensions can compliment makeup really well and really make your eyes pop. If they are in your budget, it is quite a nice idea as they do look really beautiful and romantic. They're also great if you think you might cry a lot! I think they're great for post-wedding too. If you are having a gathering the day after the wedding or if you plan on going on a holiday or honeymoon afterwards, they're a low maintenance way to look "put together" without makeup.



Testimonials:

 $\bigstar \bigstar \bigstar \bigstar \bigstar$

I cannot express enough gratitude for the incredible job that



Jaymie did on my bridal makeup. From the initial consultation to the big day, I knew I was in good hands. Jaymie took the time to listen to my ideas and preferences and helped me create a look that was perfectly tailored to my style and personality. I received so many compliments from guests and vendors alike, and I couldn't have been happier with the way I looked.


I highly highly recommend Jaymie to any bride looking to feel confident and beautiful on her wedding day. She is an incredibly talented artist and I am grateful to have had the opportunity to work with her. Thank you Jaymie for making me feel like the best version of myself! $-/\omega\omega$



$\bigstar \bigstar \bigstar \bigstar \bigstar$

I was lucky enough to have Jaymie do the bridal makeup for myself, my bridesmaids and my mother in law! Jaymie absolutely nailed the brief for everyone and we all couldn't have been happier with the end result! My makeup lasted all night and was so flawless I didn't want to take it off!


Jaymie is so easy going, but professional, easy too chat to and fits in so well with the bridal party on the day vibe! I would recommend Jaymie to anyone needing their makeup done and I can't wait to have a special event, so I can get my face made up by Jaymie again!



$\bigstar \bigstar \bigstar \bigstar \bigstar \bigstar$

Overall I am lost for words at the work Jaymie did for my wedding and how amazing we all looked. My mother who doesn't wear much makeup was a bit nervous, but to this day keeps taking about how wonderful it looked... My bridesmaids and myself all were in complete awe!

Jaymie made the process so easy, great to deal with and is just such a lovely, kindhearted person. I cannot recommend her enough and I would choose her to do my makeup any other time - no hesitation. She knows what she's doing, her product knowledge is great and the products she uses are fantastic. She uses high quality products that meant my makeup even at midnight looked fabulous still!







Get in touch with me to chat more about your day or if you have any questions that haven't been answered. Looking forward to chatting with you soon!

> Click below to head straight there!




Duo Styling, 115 Jackson Street, Petone 5012, Wellington



027 221 7117



jaymie_jarvis@hotmail.com



@jaymiejarvis.makeupartist



www.jaymiejarvismakeupartist.com

